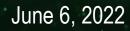
INVESTOR DAY 2022 DELIVERING WHAT'S NEXT





/ Safe Harbor Statement

forward-looking statements are subject to numerous assumptions, risks and uncertainties.

This document contains forward-looking statements within the meaning of Section 27A of the Securities Act of 1933, as amended, and Section 21E of the Securities Exchange Act of 1934, as amended, with respect to the financial condition, results of operations and business of the Company. You can find many of these statements by looking for words like "believes," "projected", "plans," "expects," "anticipates," "should," "will," "may," "estimates" or similar expressions. These

The following important factors, in addition to those discussed elsewhere in the Company's Annual Report on Form 10-K for the fiscal year ended July 3, 2021 and subsequent Quarterly Reports on Form 10-Q and Current Reports on Form 8-K, could affect the Company's future results of operations, and could cause those results or other outcomes to differ materially from those expressed or implied in the forward-looking statements: geopolitical events and military conflicts; pandemics and other health-related crises, including COVID-19; competitive pressures among distributors of electronic components; an industry down-cycle in semiconductors; relationships with key suppliers and allocations of products by suppliers; risks relating to the Company's international sales and operations, including risks relating to the ability to repatriate cash, foreign currency fluctuations, inflation, duties and taxes, and compliance with international and U.S. laws; risks relating to acquisitions, divestitures and investments; adverse effects on the Company's supply chain, operations of its distribution centers, shipping costs, third-party service providers, customers and suppliers, including as a result of issues caused by military conflicts, natural and weather-related disasters, pandemics and health related crisis, warehouse modernization and relocation efforts; risks related to cyber-attacks, other privacy and security incidents and information systems failures, including related to current or future implementations, integrations or upgrades; general economic and business conditions (domestic, foreign and global) affecting the Company's operations and financial performance and, indirectly, the Company's credit ratings, debt covenant compliance, liquidity and access to financing; constraints on employee retention and hiring; and legislative or regulatory changes affecting the Company's businesses.

Any forward-looking statement speaks only as of the date on which that statement is made. Except as required by law, the Company assumes no obligation to update any forward-looking statement to reflect events or circumstances that occur after the date on which the statement is made.



A view from the top Rod Adkins | Chairman of the Board of Directors Phil Gallagher | Chief Executive Officer

11:05 AM

AM



11:20 AM



Broadening the business Dayna Badhorn | President, Avnet Americas

Supplier & customer panel

Alex Iuorio | SVP Supplier Development

Our view on the market



Slobodan Puljarevic | President, Avnet EMEA, Global Design Chain & Supplier Management

Moderated by Alex Iuorio | SVP Supplier Development

11:50 AM

12:35 PM

Lunch



PM



Rod Adkins Chairman of the Board of Directors 7 years on Avnet's Board



Phil Gallagher Chief Executive Officer 40 years at Avnet

10:35 AM	A view from the top	Rod Adkins & Phil Gallagher
11:05 AM	Our view on the market	Alex Iuorio
11:20 AM	Broadening the business	Dayna Badhorn & Slobodan Puljarevic
11:50 AM	Supplier & customer panel	Moderated by Alex Iuorio
12:35 PM	Lunch	
1:05 PM	Supply chain opportunities	David Paulson & Ken Jacobson
1:25 PM	Technical enablement	Peggy Carrieres
1:45 PM	Broadening the business	Mario Orlandi & Chris Breslin
2:15 PM	Looking ahead	Tom Liguori
2:45 PM	Q&A	Moderated by Joe Burke
3:25 PM	Closing comments	Phil Gallagher
3:30 PM	Networking hour	

CUSTOMERS SUPPLIERS

Avnet is a leading global technology solutions company with an extensive ecosystem delivering design, product marketing and supply chain expertise for customers at every stage of the product lifecycle. AVNET

EMPLOYEES

Avnet's strong foundation for success

Suppliers

- Strategic partnerships
- Promote technologies
- Customer reach

Employees

- Engaged teams
- Aligned priorities
- Reward performance

Customers

AVNET

- Design solutions
- Supply chain services
- Product breadth

Focus on **fundamentals**

Innovative actions

Monitor competitive trends



Results

- Market share increase
- Revenue & profitability
- Innovative solutions



Our vision and mission

Vision

To be the preferred distributor partner at the center of the world's technology design and supply chains by delivering the best experience for both customers and suppliers, every time.

Mission

We deliver superior service by holding ourselves accountable to our stakeholders, enabling design and supply chain technology solutions that improve life experiences globally, while staying grounded in our Core Values.

Our core values











Integrity	Customer Focus	Ownership	Teamwork	Inclusiveness
We demonstrate honesty and trustworthiness in all we do with the highest standard of ethical behavior to guide all our actions.	We strive to exceed expectations in every interaction, focused on agile and innovative solutions that positively impact our global communities by creating sustainable operations, today and for the future.	We are personally responsible and accept full accountability for delivering on our commitments.	We work together, across boundaries, to delight our customers, suppliers and employees to help the company win and promote a collaborative culture.	We value and respect our people by embracing diversity of backgrounds, learning, experience and thought, creating equal opportunities across our workplace culture.

Experienced leadership team guiding Avnet's next phase of growth

Scaled components distribution business with growing digital footprint

Strong customer and supplier relationships yield resilient supply chain visibility

Unmatched offering with end-to-end solutions for diverse end markets

Disciplined approach has yielded improved earnings and shareholder returns

Experienced team with diverse industry experience

Guiding execution of Avnet's strategic priorities and next phase of growth



Phil Gallagher Chief Executive Officer 40 years at Avnet



Tom Liguori Chief Financial Officer 4 years at Avnet



Ken Arnold Chief People Officer 25 years at Avnet



Max Chan Chief Information Officer 9 years at Avnet



Michael McCoy General Counsel & Chief Legal Officer 11 years at Avnet



Δνnet

Beth McMullen Global VP, Operations 12 years at Avnet

/ Executive leadership team

A deep, talented leadership team with an experienced team supporting them



Dayna Badhorn President, Avnet Americas 24 years at Avnet



Mario Orlandi President, Avnet EMEA, Global IoT, Embedded & Avnet Integrated 18 years at Avnet



Slobodan Puljarevic President, Avnet EMEA, Global Design Chain & Supplier Mgmt 35 years at Avnet



Chris Breslin President, Farnell Global 8 years at Avnet



AVNET

President, Avnet Asia Pacific & Japan 34 years at Avnet



Ken Jacobson VP Corporate Controller 9 years at Avnet



David Paulson VP Avnet Supply Chain Solutions 28 years at Avnet



Alex Iuorio SVP Supplier Development 40 years at Avnet



Peggy Carrieres VP Global Sales Enablement & Supplier Development 7 years at Avnet

/ Stronger and more durable today

Over the past few years, implemented...

- Back-to-basics approach, adjusted the dials
- Right-sized the organization
- Aligned structure with strategy

Results

- Improved earnings trajectory
- The strongest balance sheet in many years with low debt
- Improved working capital metrics
- Disciplined financial policies kept the company safe during COVID
- Resiliency to pursue organic growth, shareholder returns, and potentially M&A over the next 3-4 years



Strength and flexibility to execute the growth strategies that will be presented today



Quick facts

- Founded in 1921
- Headquartered in Phoenix, Arizona
- \$23.2B in revenue (LTM Q3 FY22)
- AVT listed on the NYSE in 1960
- AVT listed on Nasdaq since 2018
- #180 on FORTUNE 500 (US) in 2021



<u>/</u>\VNET[°]

/ Design local, build anywhere



Primary distribution centers

- Chandler, Arizona Gaffney, South Carolina Guadalajara, Mexico Hong Kong Liege, Belgium Leeds, UK
- Tongeren, Belgium Poing, Germany Singapore Sydney, Australia Tao Yuan, Taiwan

Q Design and manufacturing centers

Aachen, Germany Acton, Massachusetts Ahmedabad, India Bristol, UK Chandler, Arizona Deggendorf, Germany Freiburg, Germany Freidburg, Germany Lyon, France Malta, Malta Munich, Germany Paris, France Seattle, Washington Stutenesee, Germany Tianjin, China


Programming centers

Δννετ

Chandler, Arizona Hollis, New Hampshire Guadalajara, Mexico Poing, Germany San Jose, California Singapore

100+ years evolving our value proposition

Resiliency & adaptability to weather cycles and best support Avnet's external partners



Adapting to wave after wave of change

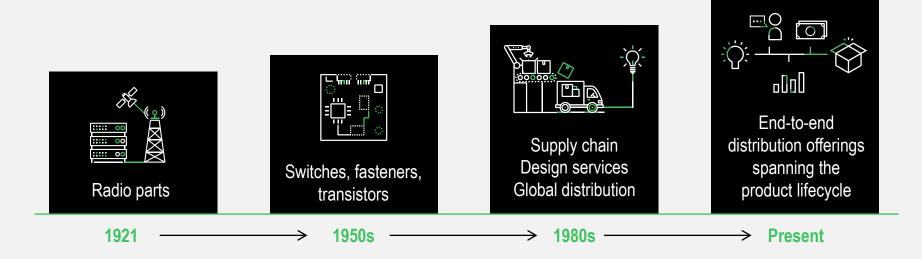


Sustaining decades of trusted partnerships

AVNET



Supporting customer business needs



Combining deep expertise – better together

EC's large volume broadline distribution with Farnell's specialization in proof-of-concept and design



Electronic Components

Provides supply chain functions for customers seeking help managing inventories



Farnell

Serves engineers & entrepreneurs looking to quickly secure parts to test & prove out design

Sales	\$21.4B	\$1.8B
Operating margin ¹ Q/Q <i>change</i>	4.4% +92 bps	14.9% +123 bps
Total customers	60K	900K ²
Units shipped / year	241.7B	3.4B
SKUs	313K	945K
Average order size ³	\$4,300	\$380

Note: LTM Q3 FY22 time period unless otherwise noted.


¹ Reflects Q3 FY22. ² Excludes online engineers related to our Hackster.io and element14 user communities. ³ As of FY21.

/ Supporting the technology community at every stage

UNIQUE and SYNERGISTIC collaboration

Avnet access to Farnell's vast engineering customer base

Farnell connects customers to Avnet as they move to high-volume production

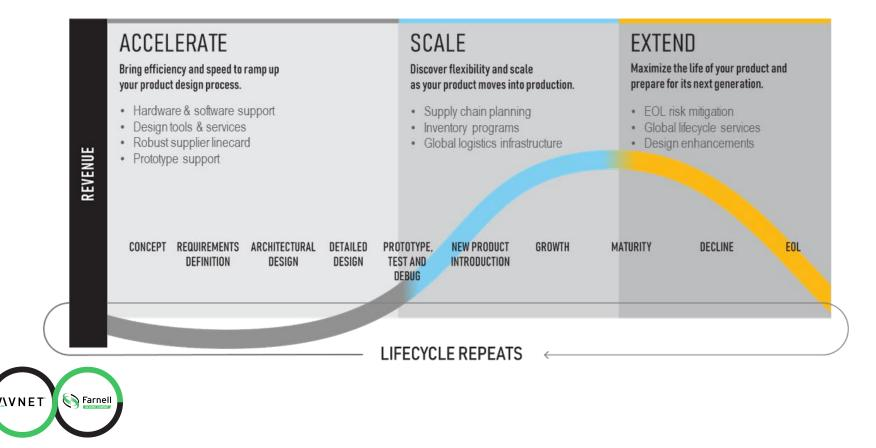


Farnell growth from Avnet investment in inventory, systems, and eCommerce capabilities

Avnet strengthens supplier relationships for Farnell through the product lifecycle

Creating value from design chain to supply chain

Expert resources, digital tools & plug-in capabilities at every stage of the product lifecycle



Our strategic priorities

Drive results

- · Revenue growth
- · Op income expansion
- ROWC
- EPS growth

Cultivate people & a high-performance culture

- Talent acquisition
- Employee engagement
- Talent retention
- Diverse representation

Accelerate core business

- Supplier engagement
- IP&E
 - Demand creation
 - · Gain market share

4

Expand Farnell

- eCommerce
- Digital
- Own brand
- Industrial / MRO

5

Grow high service & new market segments

- Supply chain services
- Embedded
- Avnet Integrated

Operational excellence

Digital transformation (cloud & ERP) Logistics

A trusted partner enabling accelerated growth, profitability and opportunities

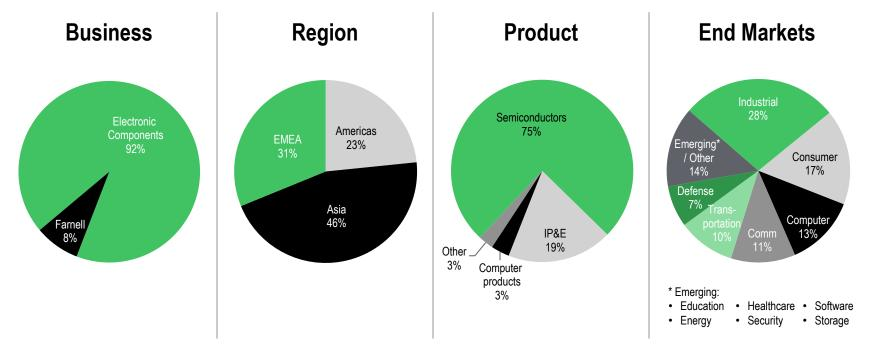


Alex Iuorio SVP Supplier Development 40 years at Avnet

10:35 AM	A view from the top	Rod Adkins & Phil Gallagher
11:05 AM	Our view on the market	Alex Iuorio
11:20 AM	Broadening the business	Dayna Badhorn & Slobodan Puljarevic
11:50 AM	Supplier & customer panel	Moderated by Alex Iuorio
12:35 PM	Lunch	
1:05 PM	Supply chain opportunities	David Paulson & Ken Jacobson
1:25 PM	Technical enablement	Peggy Carrieres
1:45 PM	Broadening the business	Mario Orlandi & Chris Breslin
2:15 PM	Looking ahead	Tom Liguori
2:45 PM	Q&A	Moderated by Joe Burke
3:25 PM	Closing comments	Phil Gallagher
3:30 PM	Networking hour	

Avnet sales profile

CY21



Well-diversified geographically and by segment

Our view on the market

Cyclical vs. secular growth

- 1. The pervasiveness of electronics is creating secular long-term growth
- 2. Cycles will happen, but will be mitigated by secular growth

Current outlook

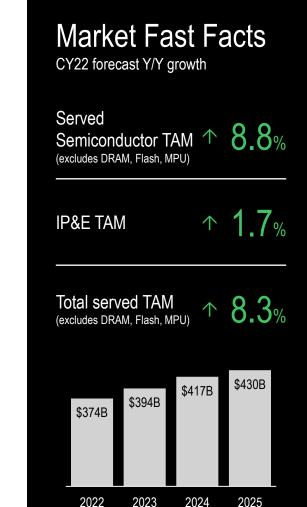
- Key vertical growth in 2022 electrification pervasion
 - Transportation and Industrial lead; Mil / Aero gaining
- Lead times remain mixed IP&E and semiconductor diverging
- Strong, but muted growth expectations for 2023

Semiconductor market dynamics

- Continued capacity restriction supply / demand imbalance
- Significant investment in capacity expansion
- Peak cycle forecasts vary widely by product / segment

Customer requirements are changing

- Supply chain services at the forefront
- Design optimization focus (e.g., delivery vs. manufacturability)



Avnet semiconductor TAM vertical update (excludes DRAM, Flash, MPU)

,					ZUZZ	-2023
				\$430B \$7	CAGR 3.5%	\$Β Δ \$0.6
CY22 growt	h drivers	Y/Y	\$374B Mil/Aero \$6	\$56	2.8%	\$4.4
Consumer	Head-mounted displays (VR)Handheld video games	+12%	\$51	\$68	7.1%	\$12.6
Industrial	Security / surveillanceAgriculture IoTAutomation	+8%	\$55	\$73	10.8%	\$19.4
Automotive	Automotive (EV/HEV, ADAS)High-performance computer	+10%	\$54	ΨIΟ	10.070	ψ13.4
Data processing	 Cards (smart, graphic, accelerator) Servers 	+8%	\$72	\$80	3.6%	\$7.9
Comm	5G / 6G smartphonesEnterprise WAN	+9%	\$136	\$147	2.5%	\$10.3
		_	2022	2025	4.7%	\$55.3

Avnet focus markets Industrial + Automotive +9% CAGR

+\$141B increase

2022-2025

Source: Avnet estimate based on industry data - April 2022

Market summary

Served TAM (IP&E + semiconductor excludes DRAM, Flash & MPU)	 Substantial growth in 2022 2022 +8.3% to ~\$500B; 2023 +4.7% to ~\$520B 2022-2025 CAGR: Americas 5.1%, EMEA 5.3%, Asia 4.5%, Japan 4.3% Select component product categories continue to be severely constrained
Component status update	 Continued strong demand Sustained inventory, availability, and mix impacts Government responses to COVID surge will continue to add challenges / delays

Companies continue to invest in manufacturing capabilities

Capital spending

- Samsung + TSMC + Intel + Micron + SK Hynix = 70% of total spend
 - 19 companies forecast to spend at least \$1B in CapEx

Cycles will occur – Avnet value proposition will sustain

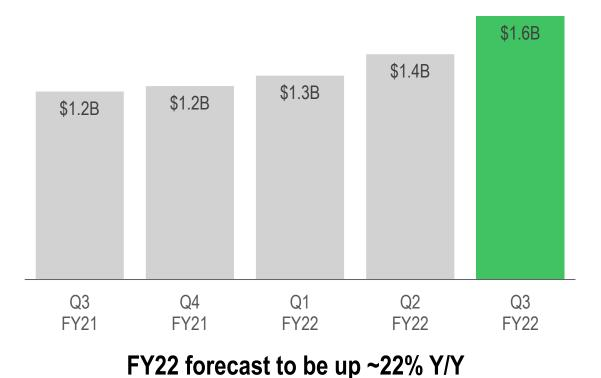
<u>/</u>\νnet



Dayna Badhorn President, Avnet Americas 24 years at Avnet

10:35 AM	A view from the top	Rod Adkins & Phil Gallagher
11:05 AM	Our view on the market	Alex Iuorio
11:20 AM	Broadening the business	Dayna Badhorn & Slobodan Puljarevic
11:50 AM	Supplier & customer panel	Moderated by Alex Iuorio
12:35 PM	Lunch	
1:05 PM	Supply chain opportunities	David Paulson & Ken Jacobson
1:25 PM	Technical enablement	Peggy Carrieres
1:45 PM	Broadening the business	Mario Orlandi & Chris Breslin
2:15 PM	Looking ahead	Tom Liguori
2:45 PM	Q&A	Moderated by Joe Burke
3:25 PM	Closing comments	Phil Gallagher
3:30 PM	Networking hour	

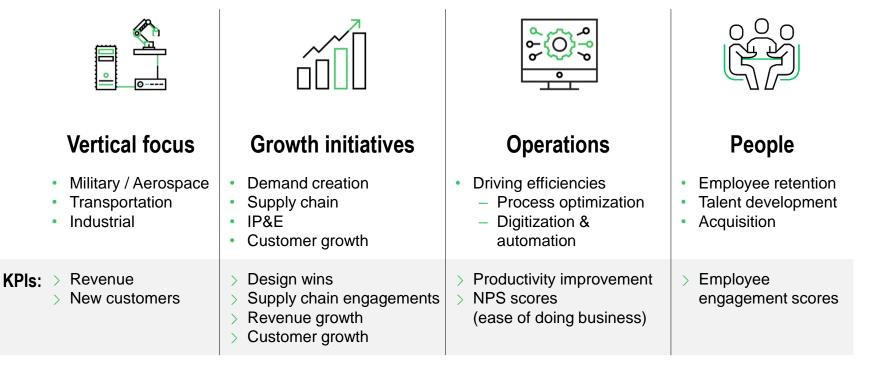
Avnet Americas acceleration



Americas Fast Facts Q3 FY22 Y/Y growth actuals			
Revenue	\uparrow	40 %	
Mil / Aero	\uparrow	33%	
Transportation	\uparrow	24%	
Industrial	\uparrow	36%	
Demand Creation	\uparrow	66%	
IP&E	\uparrow	18%	

What's next for Avnet Americas

Sustaining profitable growth



<u>/</u>\νnet



Slobodan Puljarevic President, Avnet EMEA, Global Design Chain & Supplier Management 35 years at Avnet

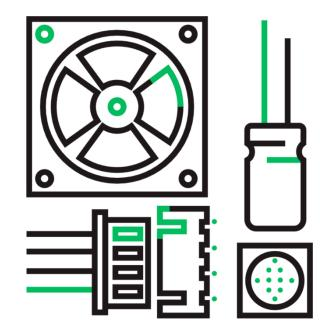
10:35 AM	A view from the top	Rod Adkins & Phil Gallagher
11:05 AM	Our view on the market	Alex Iuorio
11:20 AM	Broadening the business	Dayna Badhorn & Slobodan Puljarevic
11:50 AM	Supplier & customer panel	Moderated by Alex Iuorio
12:35 PM	Lunch	
1:05 PM	Supply chain opportunities	David Paulson & Ken Jacobson
1:25 PM	Technical enablement	Peggy Carrieres
1:45 PM	Broadening the business	Mario Orlandi & Chris Breslin
2:15 PM	Looking ahead	Tom Liguori
2:45 PM	Q&A	Moderated by Joe Burke
3:25 PM	Closing comments	Phil Gallagher
3:30 PM	Networking hour	

Avnet IP&E focus technologies





- Interconnect, Passive and Electromechanical products complete customer solutions
- On-board and off-board opportunities
- Increases customer lifetime value
- Products are differentiated and used across all vertical markets and applications
- Generally, a higher profit business
- Growing business opportunities to diversify Avnet's business model



How Avnet sells IP&E products



Value add distributor with broadline and high-service models



Demand creation for differentiated products



Semi-attach from semiconductor demand creation



Off-the-shelf and backlog fulfillment

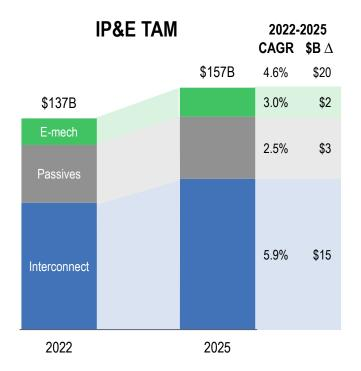


Global business support for cross-region customer programs



Large supply chain programs partnering with customers and suppliers to drive efficiencies and scale

/IP&E forecast



Growth drivers

- Transportation
- Automotive
- Industrial
- Mil / Aero

IP&E opportunities scaling due to increasing concentration of electronics in end products

Source: Estimate based on industry data - April 2022

What's next for IP&E

Growth

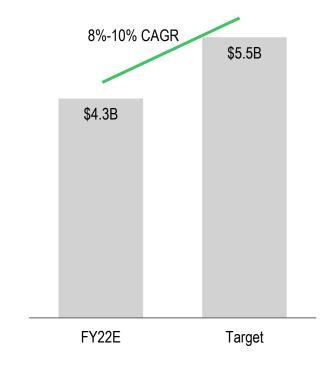
- Organic investments
- Opportunistic tuck-in M&A

Investment

- Inventory
 - Farnell: New products (NPI) and broad availability
 - Avnet: SKU investment and green products

People

- Structure follows strategy align expertise
 - Dedicated leadership and supplier directors
 - IP&E-focused engineers in all regions
 - Dedicated field, quoting and purchasing teams



10:35 AM	A view from the top	Rod Adkins & Phil Gallagher
11:05 AM	Our view on the market	Alex Iuorio
11:20 AM	Broadening the business	Dayna Badhorn & Slobodan Puljarevic
11:50 AM	Supplier & customer panel	Moderated by Alex Iuorio
12:35 PM	Lunch	
1:05 PM	Supply chain opportunities	David Paulson & Ken Jacobson
1:25 PM	Technical enablement	Peggy Carrieres
1:45 PM	Broadening the business	Mario Orlandi & Chris Breslin
2:15 PM	Looking ahead	Tom Liguori
2:45 PM	Q&A	Moderated by Joe Burke
3:25 PM	Closing comments	Phil Gallagher
3:30 PM	Networking hour	

/Panelists



Chris Allexandre Renesas SVP, Global Sales, Marketing & Business Operations



Paul Cihak STMicroelectronics EVP, Sales & Marketing, Americas



Heath Nunnemacher TTi VP, Global Electronics Sourcing

Delivering what's next

AVNET





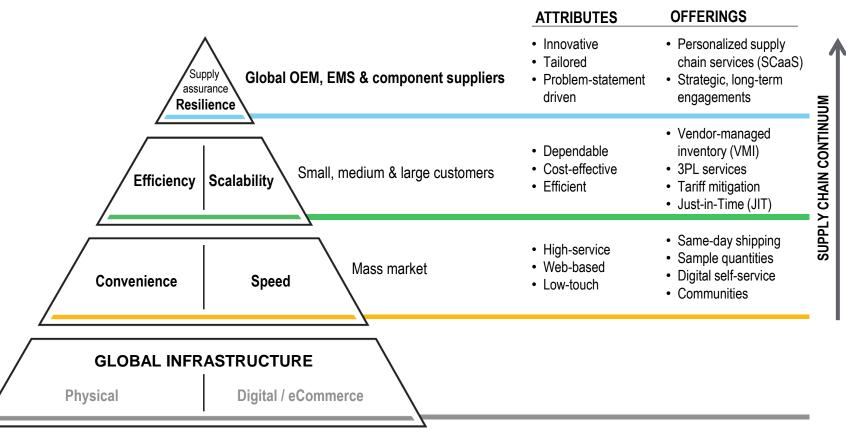
David Paulson VP Avnet Supply Chain Solutions 28 years at Avnet



Ken Jacobson VP Corporate Controller 9 years at Avnet

10:35 AM	A view from the top	Rod Adkins & Phil Gallagher
11:05 AM	Our view on the market	Alex Iuorio
11:20 AM	Broadening the business	Dayna Badhorn & Slobodan Puljarevic
11:50 AM	Supplier & customer panel	Moderated by Alex Iuorio
12:35 PM	Lunch	
1:05 PM	Supply chain opportunities	David Paulson & Ken Jacobson
1:25 PM	Technical enablement	Peggy Carrieres
1:25 PM 1:45 PM	Technical enablement Broadening the business	Peggy Carrieres Mario Orlandi & Chris Breslin
1:45 PM	Broadening the business	Mario Orlandi & Chris Breslin
1:45 PM 2:15 PM	Broadening the business Looking ahead	Mario Orlandi & Chris Breslin Tom Liguori

/ Supply chain solutions for customers of all sizes



Simplifying supply chain complexities



Globally positioned for supply chain orchestration

- Infrastructure strategically aligned with customer SC needs
- Systemic synchronization and global execution
- Resources positioned to provide the best service



Proven methodology for tailoring supply chain models

- Problem statement-based supply chain charter
- Workshop approach defines and solves challenges
- Real-world experienced supply chain architects



Agile, nimble digital enablement team

- Dedicated to creating a personalized digital experience, globally
- Customer, supplier and Avnet data harmonization and reporting
- Empowered to innovate beyond standard IT practices



Shifting priorities creating significant opportunities

- Customers looking for assurance of supply and global visibility
- Robust funnel of sizable SCaaS opportunities across verticals
- Well positioned as long-term partners in customer supply chains

Customers using SCaaS (FY22 Y/Y) 32% Services GP\$ (Q3 FY22 Y/Y) 535% Supply chain services throughput (units shipped in CY21) 31B	Supply Chain Fast Facts	
(Q3 FY22 Y/Y) 50% Supply chain services throughput 31B	Customers using SCaaS (FY22 Y/Y)	32%
throughput 31B		35%
	throughput	31B

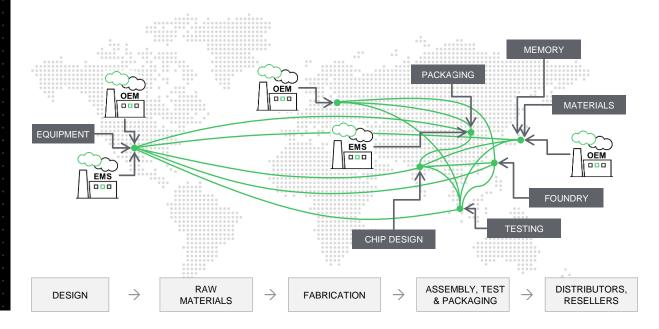
Supply chains in crisis

Drivers: Labor, material and logistics constraints, nationalistic policies, ESG

Global regionalization enablers


- Business environment
 - Local culture
 - Legal
 - Tax
 - Regulatory
- Infrastructure
 - Transportation
 - Energy
- Market considerations
- Supply chain ecosystem
- Costs (direct, indirect)

Complex, entangled semiconductor & electronics supply chain



Sizable and growing market opportunity

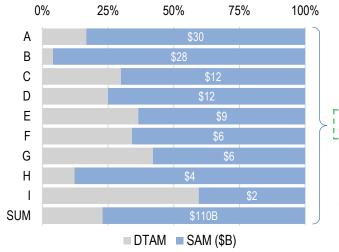
Estimating market size 2022



Serviceable Available Market is larger than DTAM

Avnet's supplier SAM

Illustrative example of opportunity within top Avnet suppliers



Annual Focused SAM \$110B @ 5% of SAM throughput \$5.5B

Significant SCaaS opportunity within existing supplier base

Focused SAM:

Defined and targeted opportunity within existing supplier partners

/ Positive financial Supply Chain contributions

Large scale supply chain opportunities are typically services revenue

- Services revenue comes with a higher margin benefiting Avnet GP% and OI%
- Supply chain services are deeply integrated with customers overall supply chains
- As customers grow and expand, the supply chain services revenues also grow

Inventory and working capital models are non-traditional

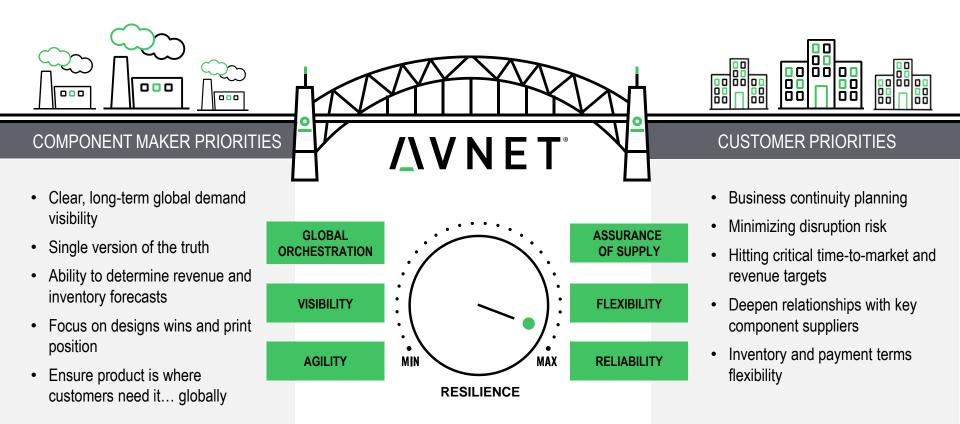
- Inventory risk resides with customers and not Avnet, as we aren't selling components
- Supply chain services are typically working capital neutral to Avnet by design
- Avnet solutions can fund customer inventory needs for additional services fees

Opportunities take time to fully ramp due to scale and complexities

- Supply chain solutions implementation cycle can take many months to fully ramp
- Once implemented supply chain services revenue becomes recurring revenue

Supply chain services benefit margins & enable other opportunities within SCaaS customers

Avnet bridging the supply chain gap



<u>/</u>\νnet

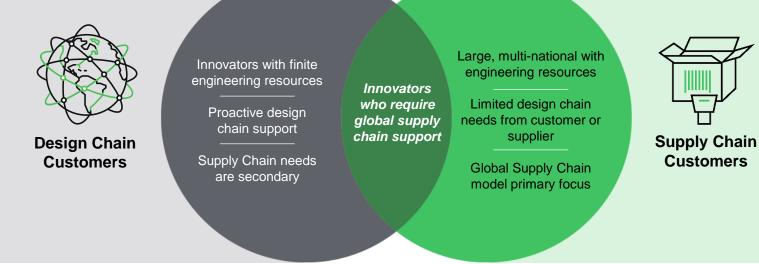


Peggy Carrieres VP Global Sales Enablement & Supplier Development 7 years at Avnet

10:35 AM	A view from the top	Rod Adkins & Phil Gallagher
11:05 AM	Our view on the market	Alex Iuorio
11:20 AM	Broadening the business	Dayna Badhorn & Slobodan Puljarevic
11:50 AM	Supplier & customer panel	Moderated by Alex Iuorio
12:35 PM	Lunch	
1:05 PM	Supply chain opportunities	David Paulson & Ken Jacobson
1:25 PM	Technical enablement	Peggy Carrieres
1:25 PM 1:45 PM	Technical enablement Broadening the business	Peggy Carrieres Mario Orlandi & Chris Breslin
1:45 PM	Broadening the business	Mario Orlandi & Chris Breslin
1:45 PM 2:15 PM	Broadening the business Looking ahead	Mario Orlandi & Chris Breslin Tom Liguori

Maximizing value: Design Chain to Supply Chain

Now bi-directional model – formerly left to right trajectory



Avnet provides the ability to serve the end-to-end customer journey

The demand creation process

Accelerating the design selling motion



Engage

Account manager recognizes an opportunity & brings in FAE to engage with customer



Identify

FAE identifies registerable parts that help solve customer design challenges

("registerable" parts are designated by suppliers)



Design

FAE engages with the customer to complete project & design opportunity



Register

Obtain registration from the supplier, stock samples, etc.



Claim

Claim design win when the project goes into production

Avnet engineers design supplier products into customer solutions – uplift sales and profit

<u>/</u>\vnet

Demand Creation at Avnet



2,000 engineers WW



Collaboration across regions to drive uplift in verticals and applications



Specialty capabilities

- Vertical market specialists and technology experts
- Solution architects for IoT, software, embedded applications
- IP&E and semiconductor focus for full solutions



Critical differentiator for suppliers and customers

Avnet designs suppliers' technologies into customer applications through value added engagement

Demand Creation Fast Facts

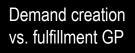
Demand Creation \$ \uparrow 35%

Design win funnel

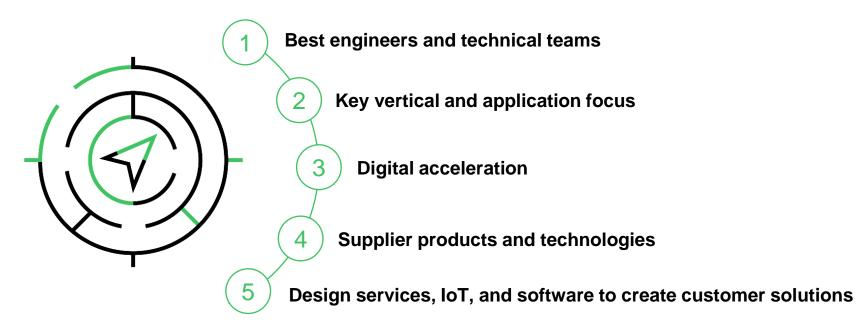
► **20**%

Demand Creation gross margin

▶ **100**bps



Our keys to success



People, products, and capabilities drive a differentiated value proposition

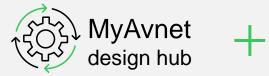


Demand Creation engagement from concept to POS

Engaging deeper & broader. Accelerating Demand Creation efforts. Driving higher sales. Exposing unidentified solutions.

140K+ block diagrams	More registrations per projects
Rich sales enablement	Cloud-based solution release 2022.
tool for engineers	Customer self-serve capabilities.


/ Digital design enablement at work



- Search / view reference designs
- Calculators, communities, 3rd party tools
- Cross reference & part recommendations
- Gateway to AVAIL



- Interact with, modify, save designs
- Design canvas & rich functionality
- User interactions & signals captured
- Integrated with MyAvnet



AVNET

- Bill-of-Materials & quotes
- Signals into demand creation process

Engineers & customers can quickly design-in Avnet solutions using cutting-edge platform



Mario Orlandi President, Avnet EMEA, Global IoT, Embedded & Avnet Integrated 18 years at Avnet

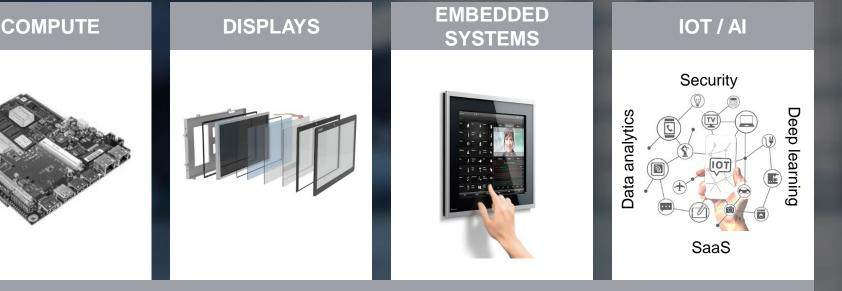
10:35 AM	A view from the top	Rod Adkins & Phil Gallagher
11:05 AM	Our view on the market	Alex Iuorio
11:20 AM	Broadening the business	Dayna Badhorn & Slobodan Puljarevic
11:50 AM	Supplier & customer panel	Moderated by Alex Iuorio
12:35 PM	Lunch	
1:05 PM	Supply chain opportunities	David Paulson & Ken Jacobson
1:25 PM	Technical enablement	Peggy Carrieres
1:25 PM 1:45 PM	Technical enablement Broadening the business	Peggy Carrieres Mario Orlandi & Chris Breslin
1:45 PM	Broadening the business	Mario Orlandi & Chris Breslin
1:45 PM 2:15 PM	Broadening the business Looking ahead	Mario Orlandi & Chris Breslin Tom Liguori

/ Avnet Embedded facts & figures



<u>/</u>\VNET^{*}

/ Avnet Embedded solutions overview



SOFTWARE ENABLEMENT

Focusing on key technologies – from Edge to Cloud

/ Embedded offerings evolving with the market



Avnet Embedded addresses key market trends

The shift from microcontrollers to microprocessors



The shift from 'make' to 'buy'



The shift from 'chip-down' to integrated solutions

Adding value for our customers, partners and Avnet

We reduce development time, cost and risk for our customers




We help suppliers to bring complex technology to the broader market



Our solutions are higher margin, customer relationships are long term

/Where does Avnet Embedded play?



Wherever you find embedded computing, displays or software, Avnet Embedded is there.

What's next for Avnet Embedded

Double revenue

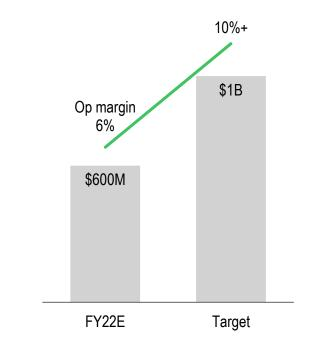
Exceed \$1B revenue in 2025, driven by market growth and increase in market share

Invest in

- Design capabilities
- Local support structures in all regions

Upscale our services and solutions

- Expand relationships with technology partners
- Roll out new SaaS to grow margin and enable hardware sales



Farnell overview

AVNET

PLAY VIDEO





Chris Breslin President, Farnell Global 8 years at Avnet

10:35 AM	A view from the top	Rod Adkins & Phil Gallagher
11:05 AM	Our view on the market	Alex Iuorio
11:20 AM	Broadening the business	Dayna Badhorn & Slobodan Puljarevic
11:50 AM	Supplier & customer panel	Moderated by Alex Iuorio
12:35 PM	Lunch	
1:05 PM	Supply chain opportunities	David Paulson & Ken Jacobson
1:25 PM	Technical enablement	Peggy Carrieres
1:45 PM	Broadening the business	Mario Orlandi & Chris Breslin
2:15 PM	Looking ahead	Tom Liguori
2:45 PM	Q&A	Moderated by Joe Burke
3:25 PM	Closing comments	Phil Gallagher

/ Opportunity

Avnet and Farnell bring over 185 years of combined brand equity to a growing, global customer base. We are well established and have strong credibility in the electronics components industry.

Farnell is accelerating Avnet's evolution as one of the top providers of products and services for Industry 4.0.

As we grow our tech stack and explore M&A opportunities, we are transforming into a company with even higher margins, more diversified product offerings and customer service second to none.

~\$490B

2022 served component TAM (excludes DRAM, Flash, MPU)

\$616B

2020 MRO market (Maintenance, Repair & Operations)

\$296B

Smart Factory market



/Our customers face many challenges





Source

Customers need products from a single source



Supply

Smaller companies have lesser product offerings and limited eCommerce offering

Scale

Industry 4.0 will rapidly outpace current suppliers' ability to keep up

Service

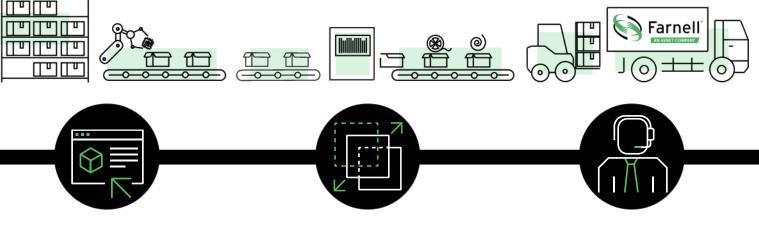
Engineers and buyers need the advice of fellow engineers



Í.Q.

End-to-end solutions at scale

Farnell delivers all the products, services and solutions that support every step of the design journey, from prototype and test right through to production and maintenance



eCommerce platform

allows for ease of transacting in multiple currencies, delivery, entering new markets and scaling

Multi-channel experiences

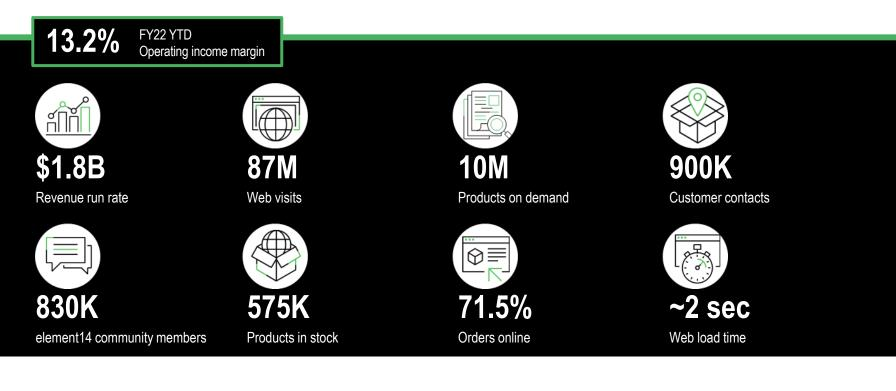
are how our customers prefer to interact with us – we have a presence in all major markets

Our contact centers and warehouses

are regionally positioned with a technically experienced sales force that speaks the local language with best-in-class shipping and delivery

/ Farnell by the numbers

Differentiated product technology and market leading service




<u>/</u>ΔVNET^{*}

/ Supporting the technology community at every stage

UNIQUE and SYNERGISTIC collaboration

Avnet access to Farnell's vast engineering customer base

Farnell connects customers to Avnet as they move to high-volume production

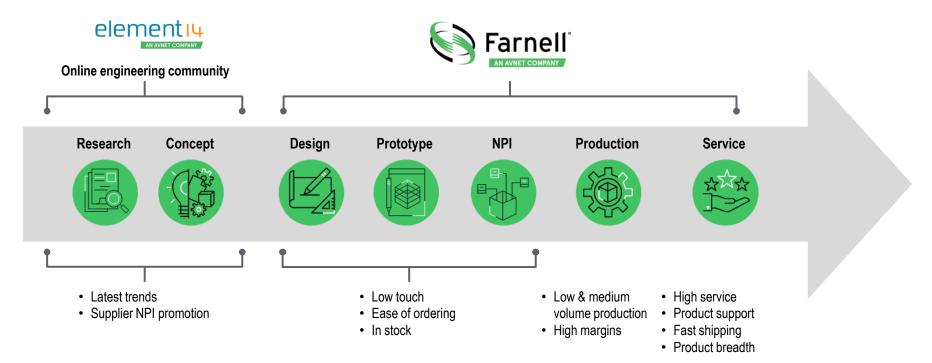


Farnell growth from Avnet investment in inventory, systems, and eCommerce capabilities

Avnet strengthens supplier relationships for Farnell through the product lifecycle

/Value chain

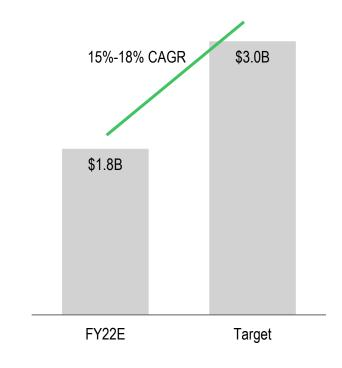
A unique value chain built to serve customers at every stage of product journey




What's next for Farnell

3 to 4-year target: \$3B revenue

- Continue our investments in:
 - Inventory SKUs
 - Warehouse capacity
 - eCommerce and business systems
 - Online community
 - Marketing
 - People, talent development and org



<u>/</u>\νnet



Tom Liguori Chief Financial Officer 4 years at Avnet

10:35 AM	A view from the top	Rod Adkins & Phil Gallagher
11:05 AM	Our view on the market	Alex Iuorio
11:20 AM	Broadening the business	Dayna Badhorn & Slobodan Puljarevic
11:50 AM	Supplier & customer panel	Moderated by Alex Iuorio
12:35 PM	Lunch	
1:05 PM	Supply chain opportunities	David Paulson & Ken Jacobson
1:25 PM	Technical enablement	Peggy Carrieres
1:45 PM	Broadening the business	Mario Orlandi & Chris Breslin
2:15 PM	Looking ahead	Tom Liguori
2:45 PM	Q&A	Moderated by Joe Burke
3:25 PM	Closing comments	Phil Gallagher
3:30 PM	Networking hour	

/Key Avnet financial highlights



Delivering profitable growth

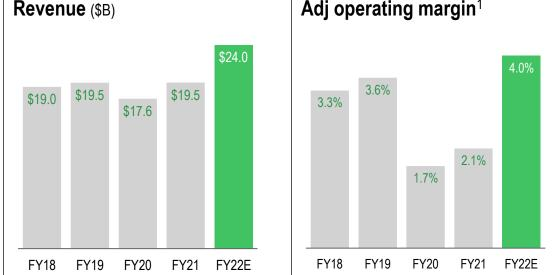


Optimizing portfolio to enhance margin resilience



Significant free cash flow generation & growing shareholder returns

Delivering growth and margin expansion



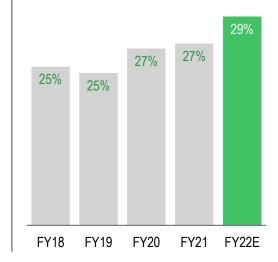
Since our last Investor Day, we have made investments in growth and margin expansion while improving operations

¹ Non-GAAP measure. See Non-GAAP Definitions section in the Appendix of this presentation.

Adj operating margin¹

Investing in Demand Creation

Demand Creation % of Avnet



Demand Creation initiatives included putting our FAE tools online to improve the productivity of our FAEs, as well as making it easier to interact with customers

Demand Creation revenue is ~300+ bps higher gross margin

/Investing in Farnell

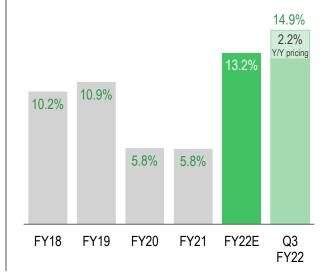
Added active SKUs in inventory,¹... (K) 924 894 748 513 376 FY18 FY19 FY20 FY21 FY22E ...improved eCommerce site response time, ... (seconds) 5.6 4.4 3.7 3.0 2.4 FY18 FY19 FY20 FY21 FY22E ...which increased weekly visits to our eCommerce site



¹ Active SKU count marketed to customers: In stock, on order, back-to-back replenishment

Expanding Farnell's operating margin

Farnell operating margin

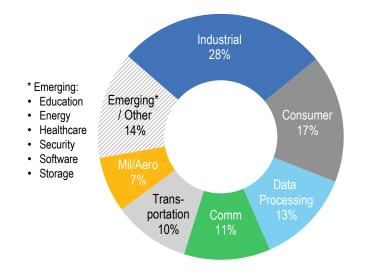


Drivers

- SKU additions
- Systems improvement
- Pricing
- Data analytics tools
- Marketing
- element14 engineering community
- Online payments

Optimized to focus on high growth markets

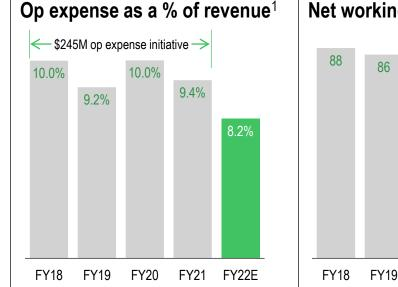
Avnet sales by end market



	% of Avnet revenues	Served semiconductor TAM 2022-2025 3-yr CAGR
Industrial	28%	7.1%
Consumer	17%	2.8%
Data Processing	13%	3.6%
Communication	11%	2.5%
Automotive	10%	10.8%
Mil / Aero	7%	3.5%
Emerging / Other	14%	-
	100%	4.7%

Positioned to focus on high growth markets; Core distribution business is ~5% CAGR

/Improving operational efficiency



Net working capital days

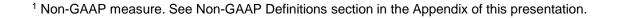
85

FY20

74

FY21

FY22E



Generating cash drives shareholder returns...

Dividend (per share) \$1.00 \$0.85 \$0.84 \$0.80 \$0.74 **FY18** FY19 FY20 FY21 FY22E

Share count (M)



From FY18 to FY22E...

- Generated ~\$1.8B cash
- Increased dividend ~35%
- Reduced share count by ~17%

...all of which increased EPS

Adj EPS¹ \$6.80 \$4.11 \$3.57 \$2.71 \$2.04 FY19 **FY18** FY20 FY21 FY22E

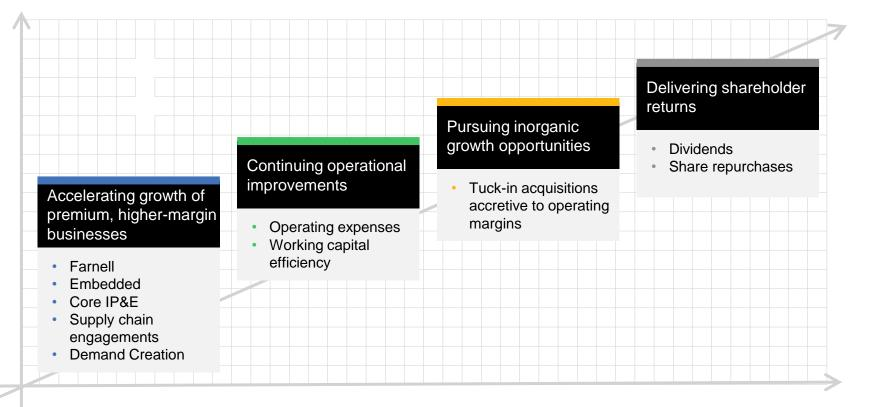
Revenues increased 26% and EPS 90%

Sustainable improvements

- Grew higher margin businesses
 - Demand Creation
 - Farnell
- Growth in Americas
- Improved cost structure
- Lower share count

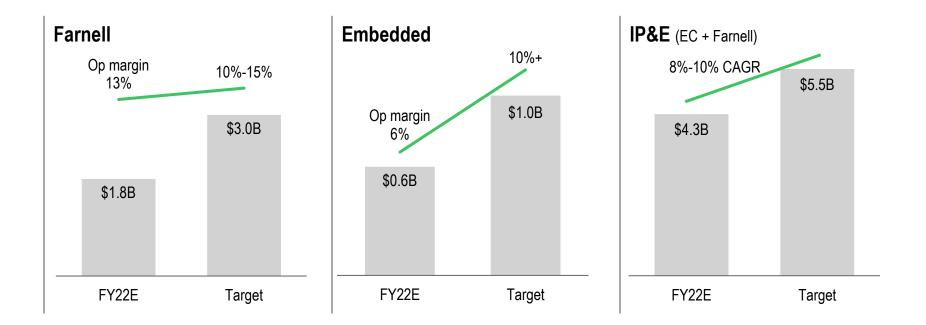
¹ Non-GAAP measure. See Non-GAAP Definitions section in the Appendix of this presentation.

Our focus for the next 3 to 4 years



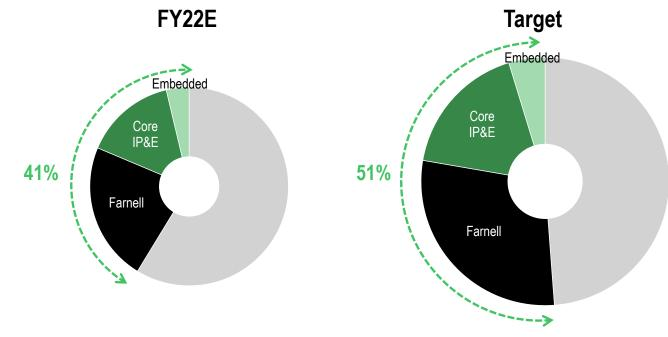
<u>/</u>ΔVNET[°]

Will continue to invest in higher margin businesses



Target: >50% of GP from higher value business

Share of gross profit \$



Growing our higher value-add businesses increases the long-term trend in gross margin

/Medium-term financial targets

	FY21	FY22E	Target
Revenue growth	11%	23%	5%-8% CAGR
Adj op margin ¹	2.1%	4.0%	>5%
Net WC days	74	69	65-70 days
Net CapEx	\$50M	\$46M	\$80-\$120M per year
Gross leverage	2.2x	1.3x	<2.5x

Note: Medium-term defined as 3-4 years

¹ Non-GAAP measure. See Non-GAAP Definitions section in the Appendix of this presentation.

Avnet's cash strategy

Cash sources	cash uses	
Cash flow from	Invest in growth	Distribution center efficiency and expansion
operations		Systems for eCommerce and digital efficiency
\$1.5B to	M&A	Smaller tuck in acquisitions to grow higher margin businesses
\$2.0B over next 3-4 years	Return cash	Dividend: Reliable and increasing dividend
		Buybacks: Reduce share count by 10% to 15%

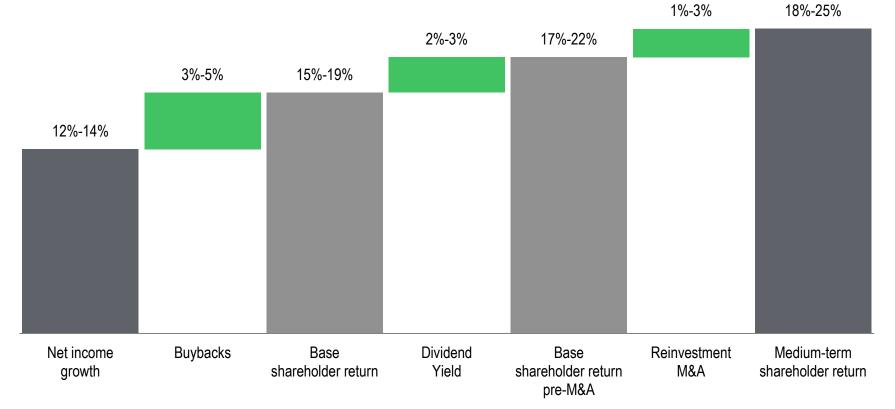
<u>/</u>\VNET[°]

Today, we are announcing an increase in our share repurchase authorization to...

\$600M

Medium-term shareholder return

(pro forma – annual)



AVNET

/Key investment highlights

1	Leader in mission-critical market with macro tailwinds…	 Increased "electrification of everything" Record levels of spend on semiconductors and connected devices
2	taking on increased importance in today's environment	 Current disruptions are forcing companies to reimagine supply chain configurations Local / global footprints are increasingly important – Avnet stands to win
3	Well-formed portfolio	 Combination of "high-volume" (Core-EC) and "high-margin" (Farnell) End-to-end offerings (e.g., design services) with growth in IP&E and Embedded Diversified end markets, geographic and supplier / customer footprints
4	with continued margin tailwinds	 Natural mix shift with Farnell growth High-margin offerings in the core (e.g., Demand Creation, IP&E and Embedded) Significant Americas opportunity
5	Downside-protected cash flow characteristics	 Counter-cyclical balance sheet and cash flow dynamics Minimal capex requirements
6	with many upside shots on goal	 Organic and inorganic investment opportunities – Farnell, Embedded, IP&E, et al. Compelling growth and margin expansion opportunities Opportunity for significant shareholder returns

Non-GAAP Definitions

In addition to disclosing financial results that are determined in accordance with generally accepted accounting principles in the United States ("GAAP"), the Company also discloses certain non-GAAP financial information including (i) adjusted operating income, (ii) adjusted operating expenses, (iii) adjusted other income (expense), (iv) adjusted income tax expense, (v) adjusted income from continuing operations, (vi) adjusted diluted earnings per share from continuing operations, and (vii) sales adjusted for the impact of significant acquisitions and other items (as defined in the Organic Sales section of this document). See additional discussion, definitions and reconciliations of Non-GAAP measures included as Exhibit 99.1 to the Current Report on Form 8-K filed with the Securities Exchange Commission on April 27, 2022 (for FY22), August 11, 2021 (for FY21), August 6, 2020 (for FY20), August 8, 2019 (for FY19) and August 8, 2018 (for FY18), which can be found on the Company's website at www.ir.avnet.com

The Company has not provided a reconciliation of its medium – term adjusted operating income margin target to an operating income margin target because certain items that are a component of operating income margin cannot be reasonably projected. In particular, sufficient information is not available to calculate certain adjustments required for such reconciliations, including restructuring, integration and other expenses, future amortization expense and certain income tax adjustments that affect income tax expense. These components of operating income margin could significantly impact Company's actual operating income margin.

There are also references to the impact of foreign currency in the discussion of the Company's results of operations. When the U.S. Dollar strengthens and the stronger exchange rates of the current year are used to translate the results of operations of Avnet's subsidiaries denominated in foreign currencies, the resulting impact is a decrease in U.S. Dollars of reported results. Conversely, when the U.S. Dollar weakens and the weaker exchange rates of the current year are used to translate the results of operations of Avnet's subsidiaries denominated in foreign currencies, the resulting impact is an increase in U.S. Dollars of reported results. In the discussion of the Company's results of operations, results excluding this impact are referred to as "constant currency." Management believes organic sales and sales in constant currency are useful measures for evaluating current period performance as compared with prior periods and for understanding underlying trends. In order to determine the translation impact of changes in foreign currency exchange rates on sales, income or expense items for subsidiaries reporting in currencies other than the U.S. Dollar, the Company adjusts the average exchange rates used in current periods to be consistent with the average exchange rates in effect during the comparative period

Management believes that operating income and operating expenses adjusted for restructuring, integration and other expenses, goodwill and intangible asset impairment expenses and amortization of acquired intangible assets and other, are useful measures to help investors better assess and understand the Company's operating performance. This is especially the case when comparing results with previous periods or forecasting performance for future periods, primarily because management views the excluded items to be outside of Avnet's normal operating results or non-cash in nature. Management analyzes operating income and operating expenses without the impact of these items as an indicator of ongoing margin performance and underlying trends in the business. Management also uses these non-GAAP measures to establish operational goals and, in most cases, for measuring performance for compensation purposes. Management measures operating income for its reportable segments excluding restructuring, integration and other expenses, goodwill and intangible asset impairment expenses and amortization of acquired intangible assets and other. Additional non-GAAP metrics management uses is adjusted operating income margin, which is defined as adjusted operating income margin income margin, which is defined as adjusted operating income (as defined above) divided by sales

Non-GAAP Definitions

Management also believes income tax expense (benefit), income from continuing operations and diluted earnings (loss) per share from continuing operations adjusted for the impact of the items described above and certain items impacting other income (expense) and income tax expense (benefit) are useful to investors because they provide a measure of the Company's net profitability on a more comparable basis to historical periods and provide a more meaningful basis for forecasting future performance. Adjustment to income tax expense (benefit) and the effective income tax rate include the effect of changes in tax laws including recent tax law changes in the U.S., certain changes in valuation allowances and unrecognized tax benefits, income tax audit settlements and adjustments to the adjusted interim effective tax rate based upon the expected annual adjusted effective tax rate. Additionally, because of management's focus on generating shareholder value, of which net profitability is a primary driver, management believes income from continuing operations and diluted earnings (loss) per share from continuing operations excluding the impact of these items provides an important measure of the Company's net profitability for the investing public.

The following are the reconciliations of non-GAAP measures to GAAP measures for those non-GAAP measures included in the above referenced Form 8-K filings:

(\$ in thousands, except per share amounts)	Fiscal 2022 Forecast
GAAP operating income	\$921,923
Restructuring, integration and other expenses	5,272
Russian-Ukraine conflict related expenses	26,261
Amortization of intangible assets and other	14,509
Adjusted operating income	967,965
GAAP net income	\$674,747
Restructuring, integration and other expenses (net of tax)	
Russian-Ukraine conflict related expenses (net of tax)	19,425
Amortization of intangible assets and other (net of tax)	11,619
Other expenses (net of tax)	305
Income tax expense (benefit) items, net	(31,234)
Adjusted net income	679,122
GAAP diluted earnings per share	\$6.76
Restructuring, integration and other expenses (net of tax)	0.04
Russian-Ukraine conflict related expenses (net of tax)	0.19
Amortization of intangible assets and other (net of tax)	0.12
Other expenses (net of tax)	0.00
Income tax expense (benefit) items, net	(0.32)
Adjusted diluted EPS	6.80

<u>/</u>\νnet



Joe Burke VP, Treasury, Risk & Investor Relations 33 years at Avnet

10:35 AM	A view from the top	Rod Adkins & Phil Gallagher
11:05 AM	Our view on the market	Alex Iuorio
11:20 AM	Broadening the business	Dayna Badhorn & Slobodan Puljarevic
11:50 AM	Supplier & customer panel	Moderated by Alex Iuorio
12:35 PM	Lunch	
1:05 PM	Supply chain opportunities	David Paulson & Ken Jacobson
1:25 PM	Technical enablement	Peggy Carrieres
1:45 PM	Broadening the business	Mario Orlandi & Chris Breslin
2:15 PM	Looking ahead	Tom Liguori
2:45 PM	Q&A	Moderated by Joe Burke
3:25 PM	Closing comments	Phil Gallagher
3:30 PM	Networking hour	

<u>/\</u>V N E T[`]

Questions

For more information, please visit https://ir.avnet.com/



<u>/</u>\νnet



Phil Gallagher Chief Executive Officer 40 years at Avnet

3:30 PM	Networking hour	
3:25 PM	Closing comments	Phil Gallagher
2:45 PM	Q&A	Moderated by Joe Burke
2:15 PM	Looking ahead	Tom Liguori
1:45 PM	Broadening the business	Mario Orlandi & Chris Breslin
1:25 PM	Technical enablement	Peggy Carrieres
1:05 PM	Supply chain opportunities	David Paulson & Ken Jacobson
12:35 PM	Lunch	
11:50 AM	Supplier & customer panel	Moderated by Alex Iuorio
11:20 AM	Broadening the business	Dayna Badhorn & Slobodan Puljarevic
11:05 AM	Our view on the market	Alex Iuorio
10:35 AM	A view from the top	Rod Adkins & Phil Gallagher

Our commitment to ESG

We do the right thing and remain accountable to our stakeholders



Governance

Ethics and compliance are the foundation in which our Governance work is built

- Historic track record of board diversity. Board 40% + diverse, 91% independent with average tenure of 4.4 years
- ISS QualityScore Governance: 1
- BOD oversight of both risk management and ethics and compliance programs
- A signatory to the U.N. Global Compact and its Ten Principles







Environment

We create sustainable operations and enable technology solutions that improve lives

- Sustainalytics: Top-rated in both Industry and region
- Reporting under the Sustainability Accounting Standards Board (SASB) and Global Reporting Initiative (GRI) standards
- Published environmental impact reduction goals to increase renewable energy, reduce emissions and reduce waste to landfill





People

We focus on talent, cultivating DEI and creating a highperformance culture

- DEI goals linked to executive compensation
- 53% of management roles are held by women. Overall workforce is 45% female
- In 2021, committed to increasing the number of minority and female owned vendors
- Avnet Cares supports STEM, diversity, the environment and communities in crisis





* Visit our FY21 Sustainability Report for further details of our ESG metrics and targets.

Avnet's value prop is as relevant as ever

- Pervasiveness of electronics is creating secular long-term growth
- Supply chain disruptions are expanding SCaaS opportunities
- Avnet and Farnell is a unique, synergistic value proposition
- Accelerate higher-margin businesses
- Counter-cyclical balance sheet and cash flow dynamics
- Upside opportunities for investment, growth, margin expansion, and shareholder return



//VNET



At the center of the global technology supply chain, Avnet partners with our suppliers







to drive our mutual goals around customer expansion, demand creation and revenue growth.









Together, we accelerate our customer's success from design chain to supply chain,



Enabling customers to open new revenue streams and speed time to market for their products









Please join us

10:35 AM	A view from the top	Rod Adkins & Phil Gallagher
11:05 AM	Our view on the market	Alex Iuorio
11:20 AM	Broadening the business	Dayna Badhorn & Slobodan Puljarevic
11:50 AM	Supplier & customer panel	Moderated by Alex Iuorio
12:35 PM	Lunch	
1:05 PM	Supply chain opportunities	David Paulson & Ken Jacobson
1:25 PM	Technical enablement	Peggy Carrieres
1:45 PM	Broadening the business	Mario Orlandi & Chris Breslin
2:15 PM	Looking ahead	Tom Liguori
2:45 PM	Q&A	Moderated by Joe Burke
3:25 PM	Closing comments	Phil Gallagher
3:30 PM	Networking hour	

For more information, please visit https://ir.avnet.com/